## **Connexions Careers Service Bolton**







"Doing our best to help you achieve your best"

## **Activity Survey 2023**

## **Sharples School**



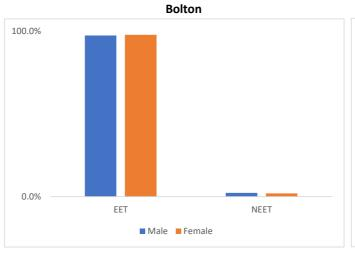
For further information please contact

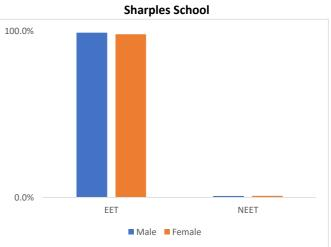
Bolton Council's Information Management unit: information.analysis@bolton.gov.uk

Destinations of Leavers Page 1

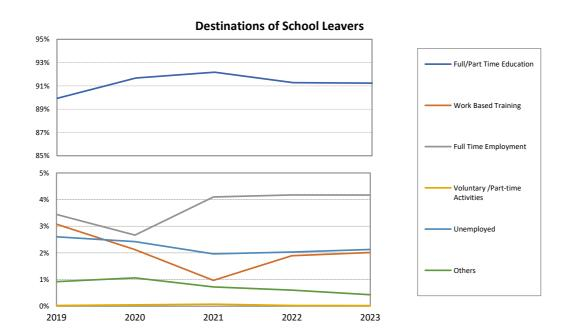
		Bolton						Sharples School					
Destinations of Leavers		All Pupils		Males		Females		All Pupils		Males		Females	
		No	%	No	%	No	%	No	%	No	%	No	%
Full/Part Time Education		4027	91.2%	1978	88.1%	2049	94.5%	217	94.8%	108	92.3%	109	97.3%
Work Based Training		89	2.0%	64	2.9%	25	1.2%	3	1.3%	3	2.6%	0	0.0%
Full Time Employment		184	4.2%	140	6.2%	44	2.0%	6	2.6%	5	4.3%	1	0.9%
Voluntary and Part-time Activities		1	0.0%	1	0.0%	0	0.0%	0	0.0%	0	0.0%	0	0.0%
	EET Total	4301	97.4%	2183	97.2%	2118	97.6%	226	98.7%	116	99.1%	110	98.2%
Unemployed (available to labour market)		84	1.9%	50	2.2%	34	1.6%	2	0.9%	1	0.9%	1	0.9%
Unemployed (not available to labour market)		10	0.2%	1	0.0%	9	0.4%	0	0.0%	0	0.0%	0	0.0%
	NEET Total	94	2.1%	51	2.3%	43	2.0%	2	0.9%	1	0.9%	1	0.9%
Moved out of Contact		8	0.2%	4	0.2%	4	0.2%	1	0.4%	0	0.0%	1	0.9%
No Response		11	0.2%	7	0.3%	4	0.2%	0	0.0%	0	0.0%	0	0.0%
	Other Total	19	0.4%	11	0.5%	8	0.4%	1	0.4%	0	0.0%	1	0.9%
Survey Total		4414		2245		2169		229		117		112	

## Percentage of EET/NEET 2023





Destinations of School Leavers (5 year trend)	2019	2020	2021	2022	2023
Full/Part Time Education	89.9%	91.7%	92.2%	91.3%	91.2%
Work Based Training	3.1%	2.1%	1.0%	1.9%	2.0%
Full Time Employment	3.4%	2.7%	4.1%	4.2%	4.2%
Voluntary /Part-time Activities	0.0%	0.0%	0.1%	0.0%	0.0%
Unemployed	2.6%	2.4%	2.0%	2.0%	2.1%
Others	0.9%	1.1%	0.7%	0.6%	0.4%



Academic Level Breakdown Page 3

	Bolton						Sharples School					
For students in full time education	All Pu	pils	Male	es	Fema	les	All Pu	pils	Male	es .	Fema	les
	No	%	No	%	No	%	No	%	No	%	No	%
GCE A or AS or A2 level	1799	44.7%	849	42.9%	950	46.4%	95	43.8%	44	40.7%	51	46.8%
T Levels	104	2.6%	48	2.4%	56	2.7%	8	3.7%	7	6.5%	1	0.9%
NVQ Level 3 or equivalent	1231	30.6%	560	28.3%	671	32.7%	82	37.8%	40	37.0%	42	38.5%
NVQ Level 2 or equivalent	320	7.9%	178	9.0%	142	6.9%	10	4.6%	6	5.6%	4	3.7%
NVQ Level 1 or equivalent	179	4.4%	102	5.2%	77	3.8%	7	3.2%	2	1.9%	5	4.6%
GCSE course(s)	34	0.8%	16	0.8%	18	0.9%	4	1.8%	2	1.9%	2	1.8%
Other courses followed in full time education	360	8.9%	225	11.4%	135	6.6%	11	5.1%	7	6.5%	4	3.7%
Total Students	4027		1978		2049		217		108		109	

Further Education Undertaken at	Page	4
Bolton Institutions	1	164
Bolton College		46
Bolton School Boys' Division		1
Bolton Sixth Form College		94
Sharples School Science Specialist College		3
Thornleigh Salesian College		14
Turton School		6
Greater Manchester Institutions		23
Ashton-under-Lyne Sixth Form College		1
Bury College		17
Oldham College		1
Salford City College - Eccles Campus		1
Salford City College - FutureSkills		1
Wigan and Leigh College		1
Xaverian College		1
Outside Greater Manchester		30
AFC Harrogate		1
Blackburn College		1
Myerscough College		1
Nelson & Colne College		1
Preston College		1
Runshaw College		25

	Full Time Education	217							
		_							
	School sixth-form	95							
	Sixth-form college Further education	98							
		0							
	Higher Education								
	Other post-16 education								
	Special Post-16 Institution	0							
	Custodial Institution (Juvenile Offender)	0							
MEETING THE DUTY	Y Full Time Training 3 ESFA funded work-based learning 2								
TO PARTICIPATE			-						
	Other training (for example, non-ESFA funded private training organisations)	1							
	Traineeship	0							
	Supported Internship	0							
	Apprenticeship	5							
	Apprenticeship Fundamental Market Strategy	5							
	Employment with Study	0							
	Full-time employment with study (regulated qualification)	0							
	Self Employed with Study (regulated qualification)	0							
	Work not for reward with study (regulated qualification)	0							
	Working towards participation	0							
WORKING TOWARDS	Re-engagement provision	0 0.0							
	Start date agreed (RPA compliant)	0							
TEMP BREAK FROM	Temporary break from learning	0							
	Illness 0								
LEARNING									
	Pregnancy	0	0						
	Employment without Training	1							
	Employment without training	1							
	Employment with training (other)	0							
	Temporary Employment	0							
NOT PARTICIPATING	Self Employed	0							
	Not Settled (active in the labour market)	2							
	Part-time Education	0							
	Part-time employment	0							
	Start date agreed (other)	0							
	Working not for reward	0							
	Not ready for work or learning	2	1.7%						
	Seeking employment, education or training	0							
	Not Settled (not active in the labour market)	0							
	Not Available - young carer 0								
	Not Available - religious grounds	0							
	Inlikely to ever become economically active 0								
	Not Available - other reason	0							
		1							
	Current Activity not established								
	Current Activity not established  Current situation not known	1							
		_							
	Current situation not known	1							