## **Connexions Careers Service Bolton**








"Doing our best to help you achieve your best"

## **Activity Survey 2022**

## **Sharples School**



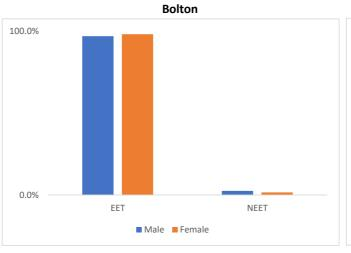
For further information please contact

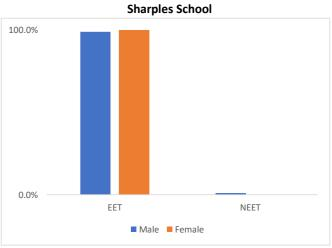
Bolton Council's Information Management unit: information.analysis@bolton.gov.uk

Destinations of Leavers Page 1

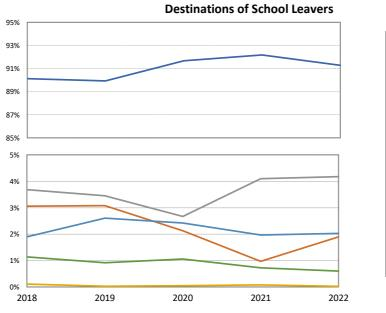
Destinations of Leavers		Bolton						Sharples School					
		All Pupils		Males		Females		All Pupils		Males		Females	
		No	%	No	%	No	%	No	%	No	%	No	%
Full/Part Time Education		3958	91.3%	2047	88.7%	1911	94.2%	194	95.1%	93	93.9%	101	96.2%
Work Based Training		82	1.9%	56	2.4%	26	1.3%	1	0.5%	0	0.0%	1	1.0%
Full Time Employment		181	4.2%	130	5.6%	51	2.5%	8	3.9%	5	5.1%	3	2.9%
Voluntary and Part-time Activities		1	0.0%	1	0.0%	0	0.0%	0	0.0%	0	0.0%	0	0.0%
	EET Total	4222	97.4%	2234	96.8%	1988	98.0%	203	99.5%	98	99.0%	105	100.0%
Unemployed (available to labour market)		70	1.6%	48	2.1%	22	1.1%	1	0.5%	1	1.0%	0	0.0%
Unemployed (not available to labour market)		18	0.4%	9	0.4%	9	0.4%	0	0.0%	0	0.0%	0	0.0%
	NEET Total	88	2.0%	57	2.5%	31	1.5%	1	0.5%	1	1.0%	0	0.0%
Moved out of Contact		19	0.4%	11	0.5%	8	0.4%	0	0.0%	0	0.0%	0	0.0%
No Response		7	0.2%	6	0.3%	1	0.0%	0	0.0%	0	0.0%	0	0.0%
	Other Total	26	0.6%	17	0.7%	9	0.4%	0	0%	0	0.0%	0	0.0%
Survey Total		4336		2308		2028		204		99		105	

## Percentage of EET/NEET 2022





Destinations of School Leavers (5 year trend)	2018	2019	2020	2021	2022
Full/Part Time Education	90.1%	89.9%	91.7%	92.2%	91.3%
Work Based Training	3.1%	3.1%	2.1%	1.0%	1.9%
Full Time Employment	3.7%	3.4%	2.7%	4.1%	4.2%
Voluntary /Part-time Activities	0.1%	0.0%	0.0%	0.1%	0.0%
Unemployed	1.9%	2.6%	2.4%	2.0%	2.0%
Others	1.1%	0.9%	1.1%	0.7%	0.6%





Academic Level Breakdown Page 3

		Bolton							Sharples School					
For students in full time education	All Pu	pils	Male	es	Fema	les	All Pu	pils	Male	es	Fema	les		
	No	%	No	%	No	%	No	%	No	%	No	%		
GCE A or AS or A2 level	1910	48.3%	989	48.3%	921	48.2%	91	46.9%	39	41.9%	52	51.5%		
NVQ Level 3 or equivalent	859	21.7%	417	20.4%	442	23.1%	61	31.4%	33	35.5%	28	27.7%		
NVQ Level 2 or equivalent	425	10.7%	213	10.4%	212	11.1%	11	5.7%	6	6.5%	5	5.0%		
NVQ Level 1 or equivalent	294	7.4%	186	9.1%	108	5.7%	8	4.1%	4	4.3%	4	4.0%		
GCSE course(s)	27	0.7%	8	0.4%	19	1.0%	4	2.1%	0	0.0%	4	4.0%		
Other courses followed in full time educ	443	11.2%	234	11.4%	209	10.9%	19	9.8%	11	11.8%	8	7.9%		
Total Students	3958		2047		1911		194		93		101			

Further Education Undertaken at	Page 4
Bolton Institutions	138
Bolton College	41
Bolton Sixth Form College	61
Canon Slade CofE School	2
Rumworth School	2
Sharples School Science Specialist College	3
Thornleigh Salesian College	26
Turton School	1
UCS - University Collegiate School	2
Greater Manchester Institutions	31
Bury College	21
Holy Cross College	2
Salford City College - City Campus	1
Salford City College - Eccles Campus	2
Salford City College - Pendleton Campus	1
Wigan and Leigh College	3
Winstanley College	1
Outside Greater Manchester	25
Myerscough College	1
Newcastle College	1
Runshaw College	23

	Full Time Education	194					
	School sixth-form	33					
	Sixth-form college	64					
	Further education	94					
	Higher Education	0					
	Other post-16 education	3					
	Special Post-16 Institution	0					
	Custodial Institution (Juvenile Offender)	0					
	Full Time Training	1					
MEETING THE DUTY	ESFA funded work-based learning	1	99.5%				
TO PARTICIPATE	Other training (for example, non-ESFA funded private training organisations)	0	33.370				
	Traineeship	0					
	Supported Internship	0					
	Apprenticeship	8					
	Apprenticeship	8					
	Employment with Study	0					
	Full-time employment with study (regulated qualification)	0					
	Self Employed with Study (regulated qualification)	0					
	Work not for reward with study (regulated qualification)	0					
	Working towards participation	0					
MUDKING TOWARDS	Re-engagement provision	0	0.0%				
WORKING TOWARDS	Start date agreed (RPA compliant)	0					
	Temporary break from learning	0					
TEMP BREAK FROM	Teenage parents	0					
	Illness		0.0%				
LEARINING	Pregnancy						
	Employment without Training	0					
	Employment without training  Employment without training	0					
	Employment with training (other)	0					
	Temporary Employment	0					
	Self Employed	0					
	Not Settled (active in the labour market)	1					
	Part-time Education	0					
	Part-time employment	0					
	Start date agreed (other)	0					
NOT PARTICIPATING	Working not for reward	0					
		0	0.5%				
	Seeking employment, education or training	1	0.570				
	Not Settled (not active in the labour market)	0					
	Not Available - young carer	0					
	Not Available - religious grounds	0					
	Unlikely to ever become economically active	0					
	Not Available - other reason	0					
	Current Activity not established	0					
	Current situation not known	0	0				
	Cannot be contacted – no current address	0					
	Refused to disclose activity	0					
	2022 Year 11 Cohort Total	204					