
## **Connexions Careers Service Bolton**

"Doing our best to help you achieve your best"



# Activity Survey 2021 v1

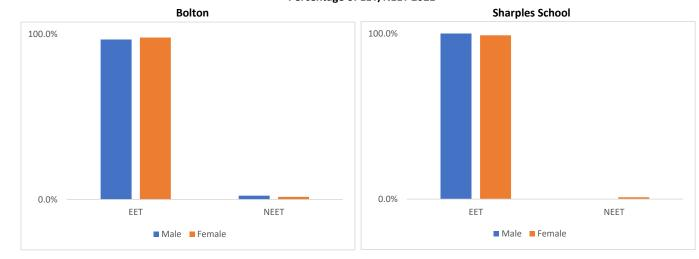
# **Sharples School**



For further information please contact Bolton Council's Information Management unit: <u>information.analysis@bolton.gov.uk</u>

#### **Destinations of Leavers**

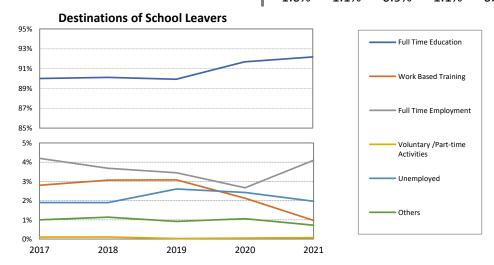
				Bolto	n					Sharples S	School		I
Destinations of Leavers		All Pupils Males*		Females*		All Pupils Male		<b>/</b> ales	ales Females		I		
		No	%	No	%	No	%	No	%	No	%	No	%
Full/Part Time Education		3710	92.2%	1840	89.8%	1870	94.6%	168	98.2%	83	98.8%	85	97.7%
Work Based Training		39	1.0%	23	1.1%	16	0.8%	0	0.0%	0	0.0%	0	0.0%
Full Time Employment		165	4.1%	116	5.7%	49	2.5%	2	1.2%	1	1.2%	1	1.1%
Voluntary and Part-time Activities		3	0.1%	3	0.1%	0	0.0%	0	0.0%	0	0.0%	0	0.0%
	EET Total	3917	97.3%	1982	96.7%	1935	97.9%	170	99.4%	84	100.0%	86	98.9%
Unemployed (available to labour market)		69	1.7%	43	2.1%	26	1.3%	1	0.6%	0	0.0%	1	1.1%
Unemployed (not available to labour market)		10	0.2%	4	0.2%	6	0.3%	0	0.0%	0	0.0%	0	0.0%
	NEET Total	79	2.0%	47	2.3%	32	1.6%	1	0.6%	0	0.0%	1	1.1%
Moved out of Contact		4	0.1%	2	0.1%	2	0.1%	0	0.0%	0	0.0%	0	0.0%
No Response		25	0.6%	18	0.9%	7	0.4%	0	0.0%	0	0.0%	0	0.0%
	Other Total	29	0.7%	20	1.0%	9	0.5%	0	0%	0	0.0%	0	0.0%
Survey Total		4025		2049		1976		171		84		87	



#### Percentage of EET/NEET 2021

### **Bolton 5 Year Trend**

Destinations of School Leavers (5 year trend)	2017	2018	2019	2020	2021
Full Time Education	90.0%	90.1%	89.9%	91.7%	92.2%
Work Based Training	2.8%	3.1%	3.1%	2.1%	1.0%
Full Time Employment		3.7%	3.4%	2.7%	4.1%
Voluntary /Part-time Activities	0.1%	0.1%	0.0%	0.0%	0.1%
Unemployed	1.9%	1.9%	2.6%	2.4%	2.0%
Others	1.0%	1.1%	0.9%	1.1%	0.7%



### Academic Level Breakdown

	Bolton						Sharples School					
For students in full time education	All Pupils	N	1ales	F	emales		All Pupils	N	1ales	F	emales	
	No	%	No	%	No	%	No	%	No	%	No	%
GCE A or AS or A2 level	1942	52.3%	906	49.2%	1036	55.4%	75	44.6%	28	33.7%	47	55.3%
NVQ Level 3 or equivalent	759	20.5%	395	21.5%	364	19.5%	48	28.6%	29	34.9%	19	22.4%
NVQ Level 2 or equivalent	414	11.2%	211	11.5%	203	10.9%	14	8.3%	10	12.0%	4	4.7%
NVQ Level 1 or equivalent	327	8.8%	186	10.1%	141	7.5%	8	4.8%	5	6.0%	3	3.5%
GCSE course(s)	20	0.5%	7	0.4%	13	0.7%	3	1.8%	0	0.0%	3	3.5%
Other courses followed in full time educ	248	6.7%	135	7.3%	113	6.0%	20	11.9%	11	13.3%	9	10.6%
Total Students	3710		1840		1870		168		83		85	

Page 3

Page	4
	Page

Bolton Institutions	114
Bolton College	34
Bolton Sixth Form College	57
Rumworth School	1
Sharples School Science Specialist College	3
Thornleigh Salesian College	13
Turton School	4
UCS - University Collegiate School	2
Greater Manchester Institutions	25
Bury College	14
Holy Cross College	2
Loreto College	1
Manchester Creative and Media Academy for Girls	1
Salford City College - Eccles Campus	1
Salford City College - Pendleton Campus	3
Wigan and Leigh College	3
Outside Greater Manchester	29
Blackburn College	2
Runshaw College	27

	Full Time Education	168						
	School sixth-form	20						
	Sixth-form college	59						
	Further education	86						
	Higher Education	0						
	Other post-16 education	3						
	Special Post-16 Institution	0						
	Custodial Institution (Juvenile Offender)	0						
	Full Time Training	0						
MEETING THE DUTY	ESFA funded work-based learning	0	99.4%					
TO PARTICIPATE	Other training (for example, non-ESFA funded private training organisations)	0						
	Traineeship	0						
	Supported Internship	0						
	Apprenticeship	2						
	Apprenticeship	2						
	Employment with Study	0						
	Full-time employment with study (regulated qualification)	0						
	Self Employed with Study (regulated qualification)	0						
	Work not for reward with study (regulated qualification)	0						
	Working towards participation	0						
WORKING TOWARDS	Re-engagement provision	0	0.0%					
	Start date agreed (RPA compliant)	0						
	Temporary break from learning	0						
TEMP BREAK FROM	Teenage parents	0	_					
LEARNING	llness	0						
-	Pregnancy	0						
	Employment without Training	0						
	Employment without training	0						
	Employment with training (other)	0						
	Temporary Employment	0						
	Self Employed	0						
	Not Settled (active in the labour market)	1						
	Part-time Education	0						
	Part-time employment	0						
	Start date agreed (other)	0						
	Working not for reward	0						
NOT PARTICIPATING	Not ready for work or learning	0	0.6%					
	Seeking employment, education or training							
	Not Settled (not active in the labour market)	1						
           	Not Available - young carer	0						
	Not Available - religious grounds 0   Jnlikely to ever become economically active 0							
							Not Available - other reason	0
	Current Activity not established	0	-					
	Current situation not known	0						
	Cannot be contacted – no current address	0						
		Refused to disclose activity	0					
	2021 Year 11 Cohort Total	171						

Page